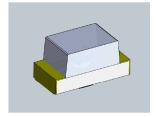


## **DATASHEET**

# **0.8mm Height Flat Top Phototransistor** PT19-21C/L41/TR8



#### **Features**

- Fast response time
- High photo sensitivity
- Small junction capacitance
- Pb free

# **Descriptions**

 PT19-21C/L41/TR8 is a phototransistor in miniature SMD package which is molded in a water clear with flat top view lens.
 The device is Spectrally matched to visible and infrared emitting diode.

# **Applications**

- Miniature switch
- Counters and sorter
- Position sensor
- Infrared applied system
- Encoder

## **Device Selection Guide**

| Part Category | Chip<br>Material | Lens Color  |  |
|---------------|------------------|-------------|--|
| PT            | Silicon          | Water clear |  |

1

LifecyclePhase:

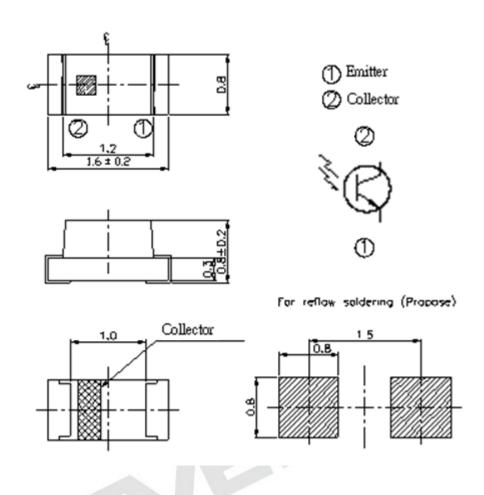
www.everlight.com

**Expired Period: Forever** 

Copyright © 2013, Everlight All Rights Reserved. Release Date :6/5/2013. Issue No:DPT-0000292

Revision : 3 Release Date:2013-06-21 04:41:10.0

# **Package Dimensions**



Notes: 1. All dimensions are in millimeters

2.Tolerances unless dimensions ±0.1mm



# **Absolute Maximum Ratings (Ta=25)**

| Parameter  | Symbol Rating     |           | Units |  |
|--|-------------------|-----------|-------|--|
| Collector-Emitter Voltage                              | V <sub>CEO</sub>  | 30        | V     |  |
| Emitter-Collector-Voltage                              | V <sub>ECO</sub>  | 5         | V     |  |
| Collector Current                                      | I <sub>C</sub> 20 |           | mA    |  |
| Operating Temperature                                  | $T_{opr}$         | -25 ~ +85 |       |  |
| Storage Temperature                                    | $T_{stg}$         | -40 ~ +85 |       |  |
| Soldering Temperature *1                               | $T_{sol}$         | 260       |       |  |
| Power Dissipation at(or below) 25 Free Air Temperature | P <sub>d</sub>    | 75        | mW    |  |

**Notes:** \*1:Soldering time 5 seconds.

# **Electro-Optical Characteristics (Ta=25)**

| Parameter                               | Symbol               | Condition                                      | Min | Тур | Max  | Unit |
|---|----------------------|--|-----|-----|------|------|
| Spectral range of sensitivity           | 0.5                  |  | 550 |     | 1050 | nm   |
| Wavelength Of Peak Sensitivity          | P                    |  | - L | 940 |      | nm   |
| Collector-Emitter Breakdown<br>Voltage  | $BV_{CEO}$           | $I_C=100 \mu A$<br>Ee=0mW/cm <sup>2</sup>      | 30  |     |      | V    |
| Emitter-Collector Breakdown<br>Voltage  | BV <sub>ECO</sub>    | $I_E=100 \mu A$<br>$Ee=0mW/cm^2$               | 5   |     |      | V    |
| Collector-Emitter Saturation<br>Voltage | V <sub>CE(sat)</sub> | I <sub>C</sub> =2mA<br>Ee=1mW/cm <sup>2</sup>  |     |     | 0.4  | V    |
| Collector Dark Current                  | $I_{CEO}$            | V <sub>CE</sub> =20V<br>Ee=0mW/cm <sup>2</sup> |     |     | 100  | nA   |
| On State Collector Current              | $I_{C(ON)}$          | V <sub>CE</sub> =5V<br>Ee=1mW/cm <sup>2</sup>  | 0.3 | 0.6 |      | mA   |

3

www.everlight.com

Rev 3

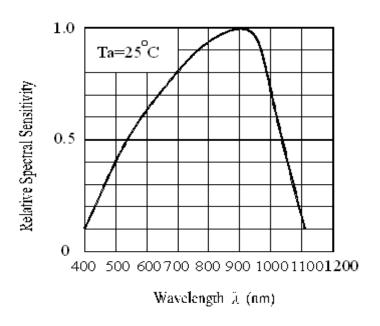
Revision : 3 Release Date:2013-06-21 04:41:10.0

LifecyclePhase: Approved Expired Period: Forever

Copyright © 2013, Everlight All Rights Reserved. Release Date : 6/5/2013. Issue No:DPT-0000292

# **Typical Electro-Optical Characteristics Curves**

Fig.1 Spectral Sensitivity



.Fig.2 Collector Current vs.
Irradiance

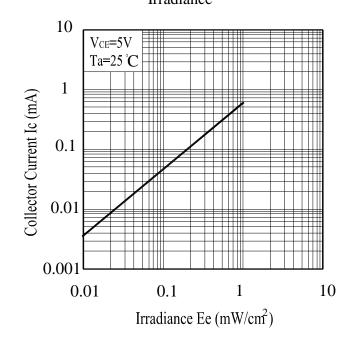
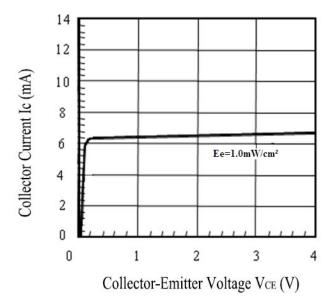


Fig.3 Collector Current vs.

Collector-Emitter Voltage



**Revision** 

: 3

Rev 3

LifecyclePhase: Expired Period: Forever Expired Period: Forever



## **Precautions For Use**

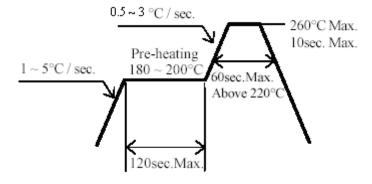
1. Over-current-proof

Customer must apply resistors for protection, otherwise slight voltage shift will cause big current change (Burn out will happen).

- 2. Storage
- 2.1 Do not open moisture proof bag before the products are ready to use.
- 2.2 Before opening the package, the LEDs should be kept at 30 or less and 90% RH or less.
- 2.3 The LEDs should be used within a year.
- 2.4 After opening the package, the LEDs should be kept at 30 or less and 70%RH or less.
- 2.5 The LEDs should be used within 168 hours (7 days) after opening the package.
- 2.6 If the moisture absorbent material (silica gel) has faded away or the LEDs have exceeded the storage time, baking treatment should be performed using the following conditions.

Baking treatment: 60±5 for 24 hours.

- 3. Soldering Condition
- 3.1 Pb-free solder temperature profile



- 3.2 Reflow soldering should not be done more than two times.
- 3.3 When soldering, do not put stress on the LEDs during heating.

Copyright © 2013, Everlight All Rights Reserved. Release Date : 6/5/2013. Issue No:DPT-0000292

3.4 After soldering, do not warp the circuit board.

5

www.everlight.com

Rev 3

Revision : 3 Release Date:2013-06-21 04:41:10.0

LifecyclePhase: Approved Expired Period: Forever

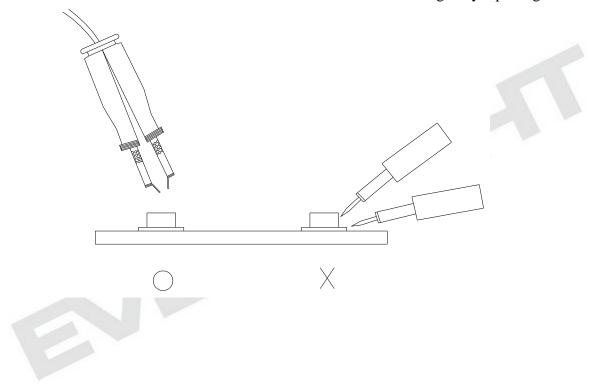


### 4. Soldering Iron

Each terminal is to go to the tip of soldering iron temperature less than 350 for 3 seconds within once in less than the soldering iron capacity 25W. Leave two seconds and more intervals, and do soldering of each terminal. Be careful because the damage of the product is often started at the time of the hand solder.

# 5.Repairing

Repair should not be done after the LEDs have been soldered. When repairing is unavoidable, a double-head soldering iron should be used (as below figure). It should be confirmed beforehand whether the characteristics of the LEDs will or will not be damaged by repairing.



6

**Revision** 

www.everlight.com

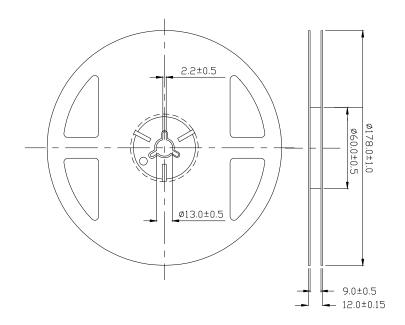
: 3

Release Date:2013-06-21 04:41:10.0

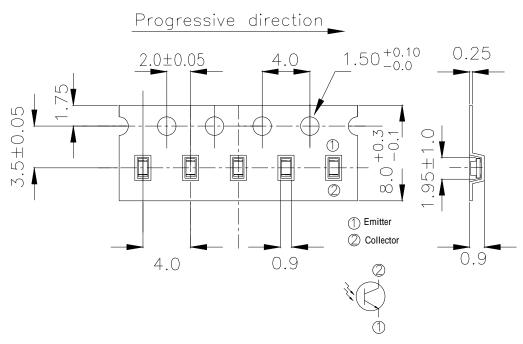
Rev 3



# **Package Dimensions**



**Note:** The tolerances unless mentioned is  $\pm 0.1$ mm, Unit = mm Carrier Tape Dimensions: (Loaded quantity: 3000 PCS per reel)



**Note:** The tolerances unless mentioned is  $\pm 0.1$ mm, Unit = mm

Copyright © 2013, Everlight All Rights Reserved. Release Date : 6/5/2013. Issue No:DPT-0000292

7

www.everlight.com

Rev 3



## **Label Form Specification**



CPN: Customer's Production Number

P/N: Production Number OTY: Packing Quantity

CAT: Ranks

HUE: Peak Wavelength

**REF:** Reference

LOT No: Lot Number

## **Notes**

- 1. Above specification may be changed without notice. EVERLIGHT will reserve authority on material change for above specification.
- 2. When using this product, please observe the absolute maximum ratings and the instructions for using outlined in these specification sheets. EVERLIGHT assumes no responsibility for any damage resulting from use of the product which does not comply with the absolute maximum ratings and the instructions included in these specification sheets.
- These specification sheets include materials protected under copyright of EVERLIGHT
  corporation. Please don't reproduce or cause anyone to reproduce them without EVERLIGHT's
  consent.

EVERLIGHT ELECTRONICS CO., LTD.

Office: No. 6-8, Zhonghua Rd., Shulin Dist.,

New Taipei City 23860, Taiwan

*Tel:* 886-2-2685-6688 *Fax:* 886-2685-2699, 6897

http://www.everlight.com

Revision

: 3

8

www.everlight.com

Copyright © 2013, Everlight All Rights Reserved. Release Date : 6/5/2013. Issue No:DPT-0000292

Release Date: 2013-06-21 04:41:10.0

Rev 3

LifecyclePhase: Approved Expired Period: Forever